
# MONTHLY FINANCIALS OCTOBER 2023

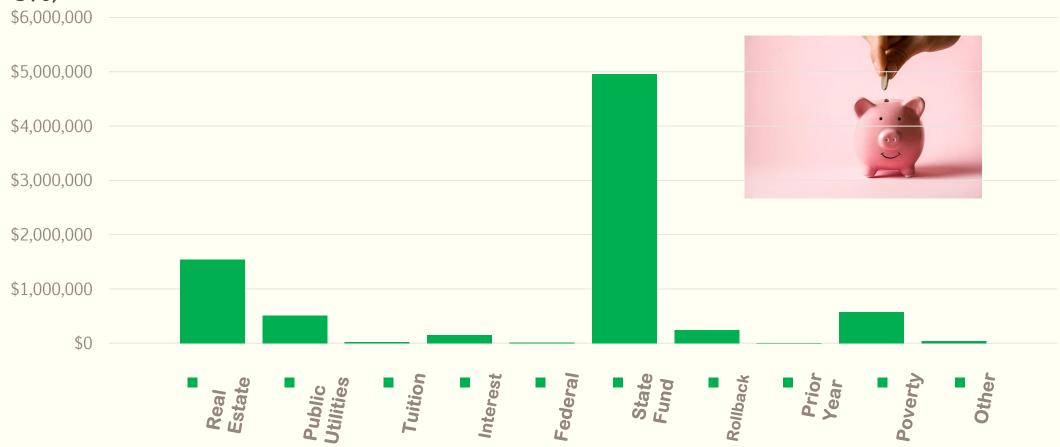
Kim Beckley, Treasurer



## GENERAL FUND REVENUES

Fiscal Year 2024 (4 months) total revenues are higher than budgeted: 35.51% (33%)

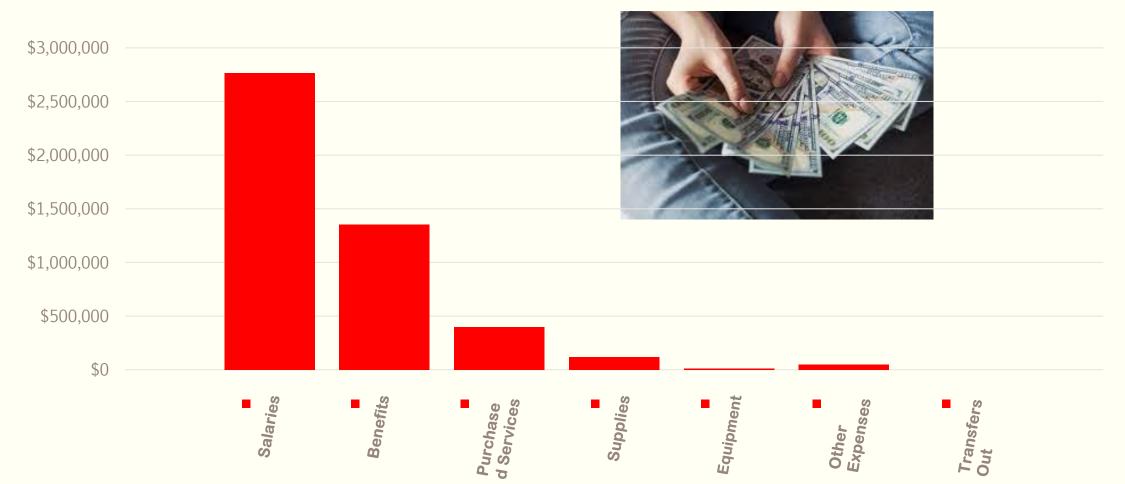
FY24 is up 5.38% over FY23; School Foundation formula was updated to current ADM and updated salary and fringe benefit costs to FY22; Interest FY24 \$151,404 (Star Ohio still over 5%)




## GENERAL FUND EXPENDITURES

Fiscal Year 2024 (4 months) total expenditures are lower than budgeted: 28.45% (33%)

87.4% of expenditures related to Salaries and Benefits; FY24 is down 4.11% from FY23; 3 pay dates in December



## General Fund Fiscal Year 2024



Total Revenues \$8,070,605

Total Expenses \$6,461,399

October Surplus/Deficit \$128,179

FY24 Surplus/Deficit \$1,609,206

> True Days Cash 143.65 days

## ESSER Funds – October Activity

## ESSER III Expenditures:

- \$76,734.16 Capital Outlays
  - Construction management fees, building entrance renovation projects
- Outstanding purchase orders \$1,422,441.96
  - Design/engineering services for entrances, Intermediate School roof (balance), chillers, project management for entrances, construction contract for entrances including change orders, replace chimney fan
- Balance in ESSER III \$221,263.17

## STATE/FEDERAL PROGRAMS

Program	October Expenditures (waiting for reimbursement)		
Early Childhood Education FY24	\$ 16,246.96		
ESSER III	\$ 76,734.16		
IDEA-B Special Education FY23	\$ 1,346.46		
IDEA-B Special Education FY24	\$ 42,170.67		
ARP IDEA-B Special Education FY23	\$ 375.89		
Title I FY24	\$ 55,649.32		
Title II FY23	\$ 650.00		
Title II FY24	\$ 6,868.85		
Title V FY24	\$ 2,141.99		
Total Reimbursement for October	\$199,811.95		
Total Reimbursement FY23	\$ 2,372.35		

## Fund Balances as of 10/31/2023

General Fund (Fund 001)		\$ 8,938,721.08	
Special Revenue Fund (all other funds)		232,011.41	
Debt Service Fund (Fund 002)		27,477.24	
Permanent Improvement (Fund 003)		743,058.76	
Capital Projects Fund (004 - Bond)		9,675.40	
Enterprise Fund (Fund 006 & 009)	\$	(54,721.31)	
Trust & Agency Fund (Fund 007 & 200)		86,202.52	
Fund Balances		\$ 9,982,425.10	